


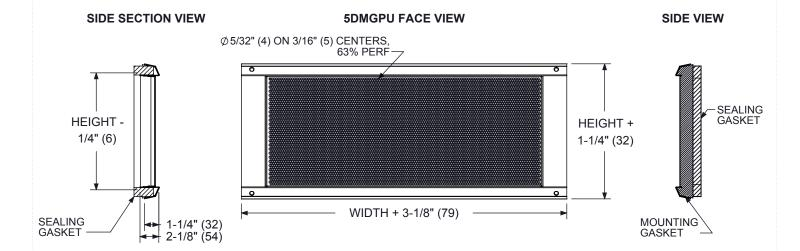
5DMGPU SERIES

JOB NAME ENGINEER CONTRACTOR TAG

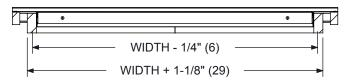
SUBMITTAL SHEET

Perforated Universal Duct Mounted Grille - Aluminum Construction





5DMGPU BOTTOM SECTION VIEW



NOTES:

- ALL ALUMINUM CONSTRUCTION
- STANDARD FINISH 44 WHITE OR 81 CLEAR ANODIZED.
- 3. DIMENSIONS ARE INCHES (MM)
- 4. DUCT DIAMETER AVAILABLE IN EVEN SIZES ONLY.
- 5. PERFORATED FACE FREE AREA IS 63%-5/32" DIAMETER HOLES ON 3/16"SPACING
- GASKET MATERIAL IS POLYURETHANE FOAM AND WILL COMPRESS WHEN INSTALLED
- 7. HOLE OPENING IS EQUAL TO ORDERED WIDTH x HEIGHT

	5DN	1GPU
--	-----	------

Height	3	4	6	8	10
Duct Diameter (Min / Max)	6 / 36	10 / 36	12 / 36	20 / 36	24 / 36
(Min / Max)					
Width	10 / 48		14 /48	16 / 48	
(Min / Max)		107 10		11710	107 10

Revision Date: 3/20/2024 Form: GSD009.3 Replaces: GSD009.2



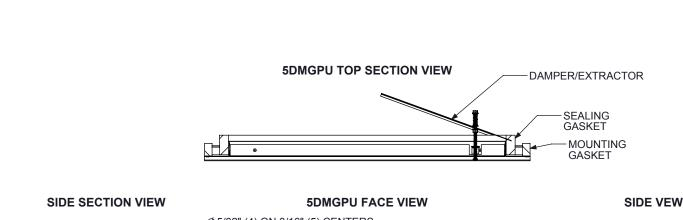
5DMGPU SERIES

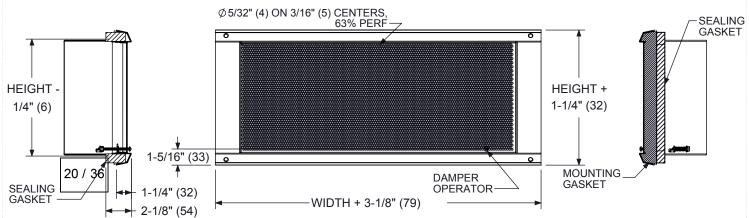
With Damper/Extractor

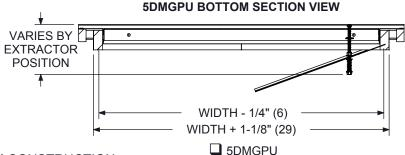
JOB NAME ENGINEER CONTRACTOR TAG

SUBMITTAL SHEET

Perforated Universal Duct Mounted Grille - Aluminum Construction







1. ALL ALUMINUM CONSTRUCTION

NOTES:

- STANDARD FINISH 44 WHITE OR 81 CLEAR ANODIZED.
- 3. DIMENSIONS ARE INCHES (MM)
- 4. DUCT DIAMETER AVAILABLE IN EVEN SIZES ONLY.
- 5. PERFORATED FACE FREE AREA IS 63%-5/32" DIAMETER HOLES ON 3/16"SPACING
- GASKET MATERIAL IS POLYURETHANE FOAM AND WILL COMPRESS WHEN INSTALLED
- 7. HOLE OPENING IS EQUAL TO ORDERED WIDTH x HEIGHT

Height	3	4	6	8	10
Duct Diameter	6 / 36	10 / 36	12 / 36	20 / 36	24 / 36
(Min / Max)					
Width (Min / Max)		10 / 48	14 /48	16 / 48	

Revision Date: 3/20/2024 Form: GSD009.3 Replaces: GSD009.2