

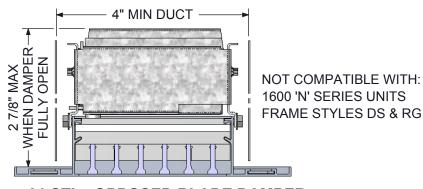
1500, 1600 ACCESSORIES TYPICAL APPLICATIONS

JOB NAME
ENGINEER
CONTRACTOR
TAG

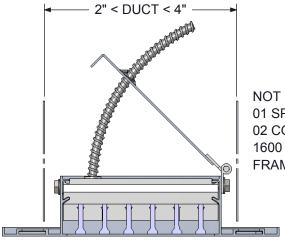
SUBMITTAL SHEET

NOTE:

ALL OPTIONS WITH MOVEABLE PARTS ARE OPERATED THROUGH THE FACE OF THE UNIT. SERIES 1500, FRAME A, 4" NOMINAL WIDTH IS SHOWN UNLESS NOTED

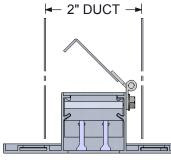


- □ 01 STL OPPOSED BLADE DAMPER
- □ 02 AL



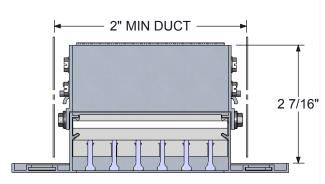
NOT COMPATIBLE WITH: 01 SPRING CLIPS 02 CONCEALED FASTENING 1600 'N' SERIES UNITS FRAME STYLES DS & RG

- ☐ 19 STL SINGLE BLADE DAMPER
- □ 20 AL

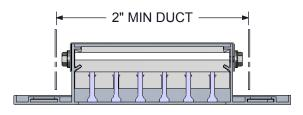


NOT COMPATIBLE WITH: 01 SPRING CLIPS 02 CONCEALED FASTENING DUCT WIDTH > 2" FRAME STYLES DS & RG

□ 20 AL SINGLE BLADE DAMPER (FRICTION HINGE TYPE)



□ L LINEAR STRAIGHTENING GRID



□ B BLANK OFF STRIP

SHIPPED IN 6"-0" LENGTHS FOR FIELD CUTTING AND INSTALLATION. NOT COMPATIBLE WITH: 01 SPRING CLIPS 02 CONCEALED FASTENING