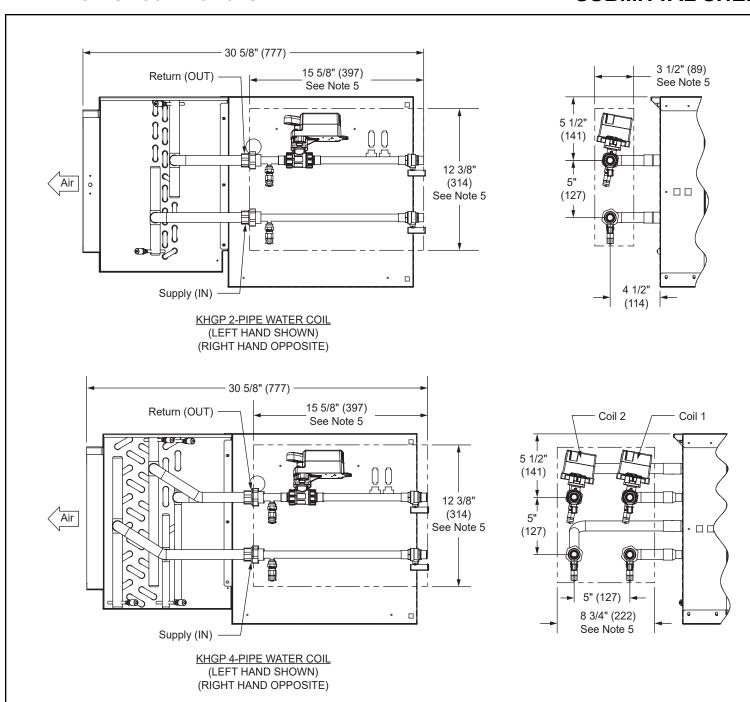


KHGP/KHGE

JOB NAME	
ENGINEER	
CONTRACTOR	
TAC	

HORIZONTAL HIGH PERFORMANCE FAN COIL UNIT, SERIES A VALVE PACKAGE CONNECTIONS

SUBMITTAL SHEET



NOTES:

- 1. All dimensions are inches (millimeters) All dimensions 1/2 (13mm). Metric values are soft conversion.
- 2. All drawings subject to change without notice.
- 3. See "Coil Connection Location" drawing for drain pan specifications.
- 4. Consult K-Select selection summary for valve package components and specifications. Valve package end point dimensions are fixed value, regardless of selected valve package components.
- 5. Dimensions indicate space requirement for valve-package install. Additional service space requirements depend on option selections.

Revision Date:11/1/2021 Form: FCS10-KHG1-ACVP0 Replaces: NEW SHEET 1 OF 3

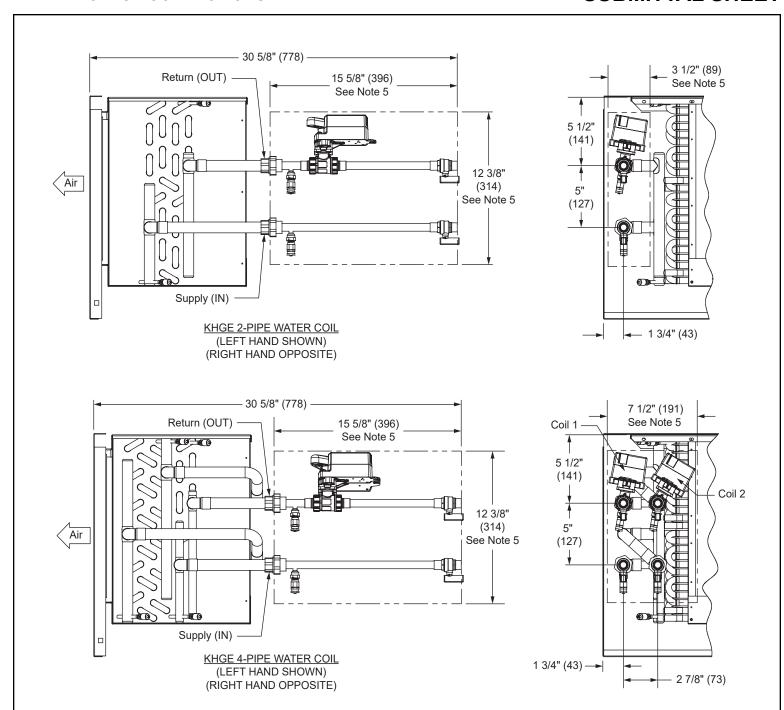


KHGP/KHGE

JOB NAME	
ENGINEER	
CONTRACTOR	
TAG	

HORIZONTAL HIGH PERFORMANCE FAN COIL UNIT, SERIES A VALVE PACKAGE CONNECTIONS

SUBMITTAL SHEET



NOTES:

- 1. All dimensions are inches (millimeters) All dimensions 1/2 (13mm). Metric values are soft conversion.
- 2. All drawings subject to change without notice.
- 3. See "Coil Connection Location" drawing for drain pan specifications.
- 4. Consult K-Select selection summary for valve package components and specifications. Valve package end point dimensions are fixed value, regardless of selected valve package components.
- 5. Dimensions indicate space requirement for valve-package install. Additional service space requirements depend on option selections.

Revision Date:11/1/2021 Form: FCS10-KHG1-ACVP0 Replaces: NEW SHEET 2 OF 3

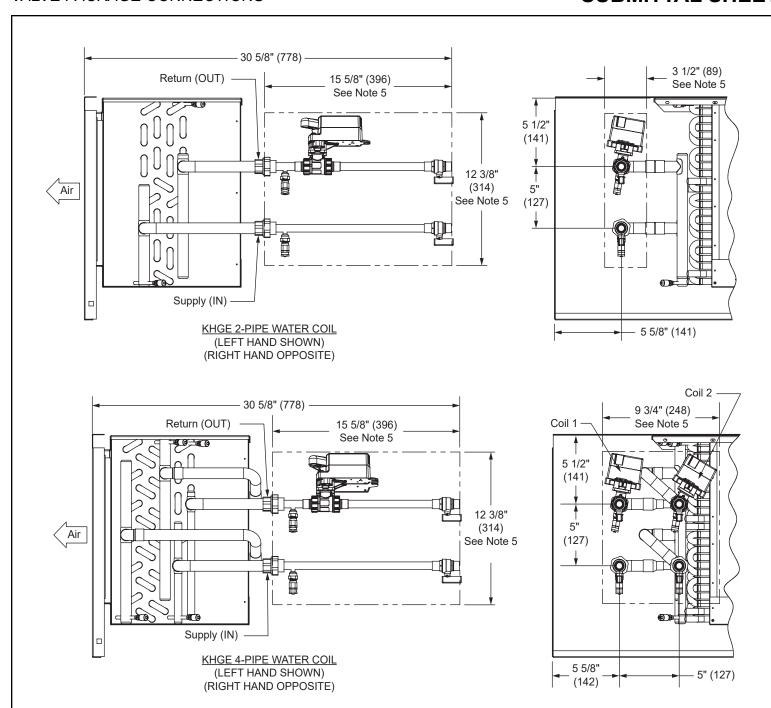


KHGP/KHGE

JOB NAME	
ENGINEER	
CONTRACTOR	
TAG	

HORIZONTAL HIGH PERFORMANCE FAN COIL UNIT, SERIES A VALVE PACKAGE CONNECTIONS

SUBMITTAL SHEET



NOTES:

- 1. All dimensions are inches (millimeters) All dimensions 1/2 (13mm). Metric values are soft conversion.
- 2. All drawings subject to change without notice.
- 3. See "Coil Connection Location" drawing for drain pan specifications.
- 4. Consult K-Select selection summary for valve package components and specifications. Valve package end point dimensions are fixed value, regardless of selected valve package components.
- 5. Dimensions indicate space requirement for valve-package install. Additional service space requirements depend on option selections.

Revision Date:11/1/2021 Form: FCS10-KHG1-ACVP0 Replaces: NEW SHEET 3 OF 3