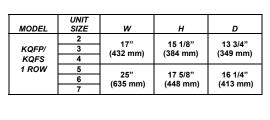
JOB NAME	
ARCHITECT	
ENGINEER	
CONTRACTOR	
LOCATION	

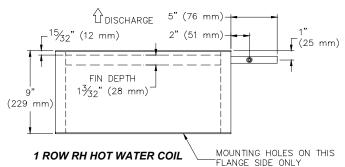
SUBMITTAL SHEET
Form Number TUS0335 Effective Date 10/03
replaces New



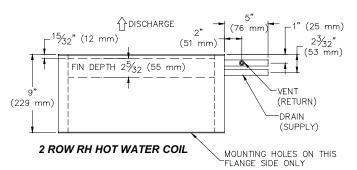
## KQFS / KQFP

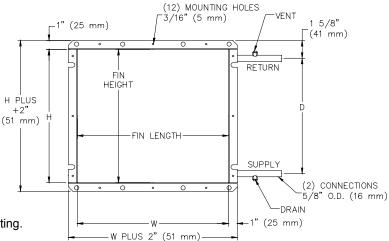
## HOT WATER COILS - 1 ROW & 2 ROW RH DISCHARGE VENT AND DRAIN





MODEL	UNIT SIZE	W	н	D
KQFP/ KQFS	2 3 4	17" (432 mm)	15 1/8" (384 mm)	13 3/4" (349 mm)
2 ROW	5 6 7	25" (635 mm)	17 5/8" (448 mm)	16 1/4" (413 mm)





## STANDARD FEATURES:

- Connection Tubing .63" diameter male fitting.
- Coil Casing 20 Ga. Galvanized steel.
- Coil Tubing .50" diameter x .017" thick copper.
- Coil Fins .0045" thick aluminum, 10 per inch, mechanically bonded to tubing.
- Coils are leak tested to 400 psi
- · Coils are not for steam applications

## NOTE:

- 1) Dimensions are given in inches and (mm)
- 2) KQFP with induced mounted coils use LH water coil. (see TUS0336)