

KBVD Arr. 3

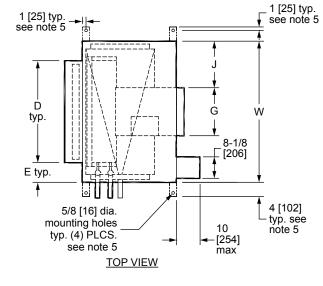
DIRECT DRIVE BLOWER COIL UNIT DISHARGE ARGT. 3

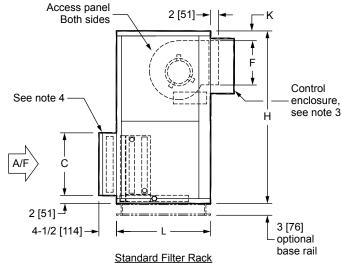
JOB NAME	
ENGINEER	
CONTRACTOR	
TAG	

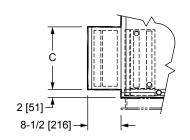
SUBMITTAL SHEET

NOTES:

- All dimensions are in Inches [millimeters].
 All dimensions are ±1/4" [6mm]. Metric values are soft conversion.
- Right hand unit shown, Left hand unit opposite. Motor/drive location may be specified Left or Right Hand. Standard control enclosure location matches motor/drive position.
- Provide sufficient clearance to permit access to controls and comply with applicable codes and ordinances.
- See drawing BCS-KBOD-ACFR0 for filter rack details.
- Base rail is optional on the base unit. See drawing BCS-KBOD-ACEB0. Base rails must be used with mixing box.
- See coil connection detail drawings for coil connection sizes and locations.







High Efficiency Filter Rack

SIDE VIEWS

DIMENSIONS											
UNIT SIZE	FAN SIZE	L	w	н	С	D	E	F	G	J	к
08	9 x 6 [229 x 152]	24 [610]	30 [762]	44 [1118]	16 [406]	20 [508]	5 [127]	10-3/8 [264]	8-3/8 [213]	10-7/8 [276]	2 [51]
12	9 x 6 [229 x 152]	24 [610]	36 [914]	44 [1118]	16 [406]	25 [635]	5-1/2 [140]	10-3/8 [264]	8-3/8 [213]	13-7/8 [352]	2 [51]
16	10 x 8 [254 x 203]	24 [610]	44 [1118]	44 [1118]	16 [406]	39-1/2 [1003]	2-1/4 [57]	11-1/2 [292]	10-5/8 [270]	16-3/4 [425]	2 [51]
20	10 x 8 [254 x 203]	30 [762]	50 [1270]	50 [1270]	16 [406]	44-1/2 [1130]	2-3/4 [70]	11-1/2 [292]	10-5/8 [270]	19-3/4 [502]	2 [51]
30	10 x 8 [254 x 203]	30 [762]	59 [1499]	56 [1422]	25 [635]	51 [1295]	4 [102]	11-1/2 [292]	10-5/8 [270]	24-1/4 [629]	5-1/2 [140]
40	10 x 8 [254 x 203]	30 [762]	68 [1727]	59 [1499]	25 [635]	59 [1499]	4-1/2 [114]	11-1/2 [292]	10-5/8 [270]	28-3/4 [730]	5-1/2 [140]

Revision Date: NEW Form: BCS-KBVD-A3SB0 Replaces: XXXXXXXX SHEET 1 OF 1