

KBVD Dual Blower Arr. 2

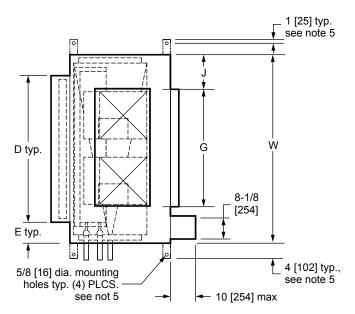
DIRECT DRIVE DUAL BLOWER COIL UNIT BASIC UNIT - DISHARGE ARGT. 2

JOB NAME	
ENGINEER	
CONTRACTOR	
TAG	

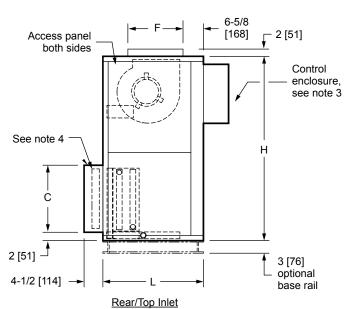
SUBMITTAL SHEET

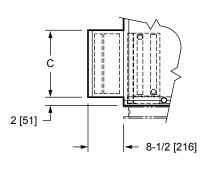
NOTES:

- All dimensions are in Inches [millimeters].
 All dimensions are ±1/4" [6mm]. Metric values are soft conversion.
- Right hand unit shown, Left hand unit opposite. Motor/drive location may be specified Left or Right Hand. Standard control enclosure location matches motor/drive position.
- Provide sufficient clearance to permit access to controls and comply with applicable codes and ordinances.
- See drawing BCS-KBOD-ACFR0 for filter rack details
- Base rail is optional on the base unit. See drawing BCS-KBOD-ACEB0. Base rails must be used with mixing box.
- See coil connection detail drawings for coil connection sizes and locations.



TOP VIEW





High Efficiency Filter Rack

SIDE VIEWS

DIMENSIONS											
UNIT SIZE	FAN SIZE	L	w	н	С	D	E	F	G	J	
30	10 x 8 [254 x 203]	30 [762]	59 [1499]	56 [1422]	25 [635]	51 [1295]	4 [102]	18 [457]	36-1/2 [927]	11-1/4 [286]	
40	10 x 8 [254 x 203]	30 [762]	68 [1727]	59 [1499]	25 [635]	59 [1499]	4-1/2 [114]	18 [457]	36-1/2 [927]	15-3/4 [400]	

Revision Date: NEW Form: BCS-KBVD-A2DB0 Replaces: XXXXXXXX SHEET 1 OF 1