

## KBHD Arr. 3 w/Electric Heat

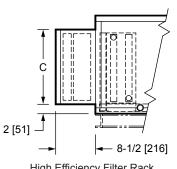
JOB NAME **ENGINEER** CONTRACTOR TAG

DIRECT DRIVE BLOWER COIL UNIT DISHARGE ARGT. 3 W/ BLOW-THRU ELECTRIC HEAT

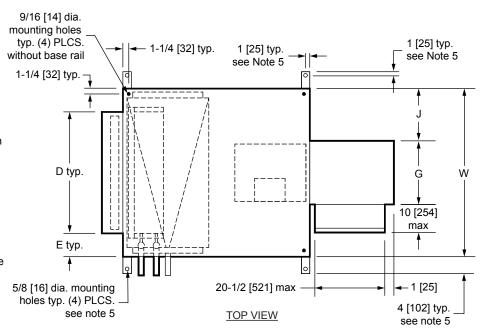
## **SUBMITTAL SHEET**

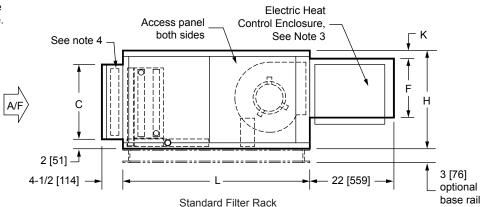
## **NOTES:**

- 1. All dimensions are in Inches [millimeters]. All dimensions are ±1/4" [6mm]. Metric values are soft conversion.
- 2. Right hand unit shown, Left hand unit opposite. Motor/drive location may be specified Left or Right Hand. Standard control enclosure location matches motor/drive position.
- 3. Provide sufficient clearance to permit access to controls and comply with applicable codes and ordinances.
- 4. See drawing BCS-KBOD-ACFR0 for filter rack details.
- 5. Base rail is optional on the base unit. See drawing BCS-KBOD-ACEB0. Base rails must be unsed with mixing box.
- 6. See coil connection detail drawings for coil connection sizes and locations.
- 7. Unit with electric heat only [No chilled water, DX, hot water or steam coils] and a drain pan will be supplied with condensate drain outlet the same side as the electric heat control enclosure.



High Efficiency Filter Rack





SIDE VIEW

DIMENSIONS											
UNIT SIZE	FAN SIZE	L	w	н	С	D	E	F	G	J	к
08	<b>9 x 6</b> [229 x 152]	<b>40</b> [1016]	<b>30</b> [762]	<b>21</b> [533]	<b>16</b> [406]	<b>20</b> [508]	<b>5</b> [127]	<b>11 7/8</b> [302]	<b>8 3/4</b> [222]	<b>10 5/8</b> [270]	<b>1 7/8</b> [48]
12	<b>9 x 6</b> [229 x 152]	<b>40</b> [1016]	<b>36</b> [914]	<b>21</b> [533]	<b>16</b> [406]	<b>25</b> [635]	<b>5 1/2</b> [140]	<b>11 7/8</b> [302]	<b>8 3/4</b> [222]	<b>13 5/8</b> [346]	<b>1 7/8</b> [48]
16	<b>10 x 8</b> [254 x 203]	<b>40</b> [1016]	<b>44</b> [1118]	<b>21</b> [533]	<b>16</b> [406]	<b>39 1/2</b> [1003]	<b>2 1/4</b> [57]	<b>11 7/8</b> [302]	<b>10 3/4</b> [273]	<b>16 5/8</b> [422]	<b>1 7/8</b> [48]
20	<b>10 x 8</b> [254 x 203]	<b>40</b> [1016]	<b>50</b> [1270]	<b>22 1/2</b> [572]	<b>16</b> [406]	<b>44 1/2</b> [1130]	<b>2 3/4</b> [70]	<b>11 7/8</b> [302]	<b>10 3/4</b> [273]	<b>19 5/8</b> [498]	<b>3 3/8</b> [86]
30	<b>10 x 8</b> [254 x 203]	<b>46</b> [1168]	<b>59</b> [1499]	<b>30</b> [762]	<b>25</b> [635]	<b>51</b> [1295]	<b>4</b> [102]	<b>11 7/8</b> [302]	<b>10 3/4</b> [273]	<b>24 1/8</b> [612]	<b>9 7/8</b> [251]
40	<b>10 x 8</b> [254 x 203]	<b>46</b> [1168]	<b>68</b> [1727]	<b>30</b> [762]	<b>25</b> [635]	<b>59</b> [1499]	<b>4 1/2</b> [114]	<b>11 7/8</b> [302]	<b>10 3/4</b> [273]	<b>28 5/8</b> [727]	<b>9 7/8</b> [251]

**Revision Date: NEW** Form: BCS-KBHD-A3EH0 Replaces: XXXXXXXX SHEET 1 OF 1