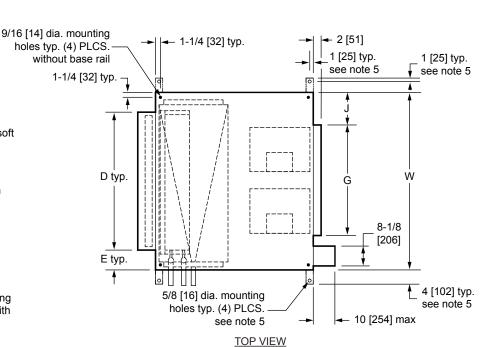


KBHD Dual Blower Arr. 3

DIRECT DRIVE DUAL BLOWER COIL UNIT DISHARGE ARGT. 3

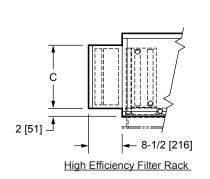
JOB NAME	
ENGINEER	
CONTRACTOR	
TAG	

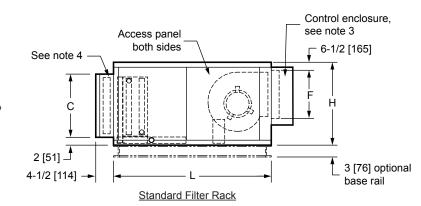
SUBMITTAL SHEET



NOTES:

- 1. All dimensions are in Inches [millimeters]. All dimensions are ±1/4" [6mm]. Metric values are soft
- 2. Right hand unit shown, Left hand unit opposite. Motor/drive location may be specified Left or Right Hand. Standard control enclosure location matches motor/drive position.
- 3. Provide sufficient clearance to permit access to controls and comply with applicable codes and
- 4. See drawing BCS-KBOD-ACFR0 for filter rack
- 5. Base rail is optional on the base unit. See drawing BCS-KBOD-ACEB0. Base rails must be used with mixing box.
- 6. See coil connection detail drawings for coil connection sizes and locations.





SIDE VIEWS

DIMENSIONS												
UNIT SIZE	FAN SIZE	L	w	н	С	D	E	F	G	J		
30	10 x 8 [254 x 203]	46 [1168]	59 [1499]	30 [762]	25 [635]	51 [1295]	4 [102]	18 [457]	36 1/2 [927]	11 1/4 [286]		
40	10 x 8 [254 x 203]	46 [1168]	68 [1727]	30 [762]	25 [635]	59 [1499]	4 1/2 [114]	18 [457]	36 1/2 [927]	15 3/4 [400]		

Revision Date: NEW Form: BCS-KBHD-A3DB0 Replaces: XXXXXXXX SHEET 1 OF 1