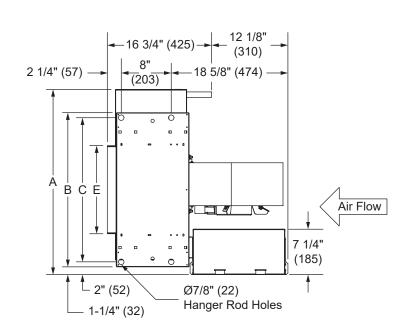


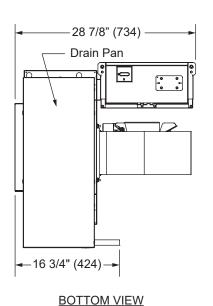
KHGH

JOB NAME
ENGINEER
CONTRACTOR
TAG

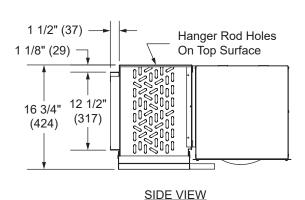
HORIZONTAL HIGH PERFORMANCE FAN COIL UNIT, SERIES A 2 PIPE OR 4 PIPE COOLING/HEATING

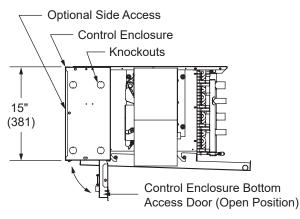
SUBMITTAL SHEET





TOP VIEW





BACK VIEW

DIMENSIONS				
UNIT SIZE	Α	В	С	E
06	34-7/8" (886)	24-5/8" (721)	23-1/8" (587)	14" (356)
08	39-7/8" (1013)	29-5/8" (737)	28-1/8" (714)	19" (483)
10	43-7/8" (1114)	33-5/8" (838)	32-1/8" (816)	23" (584)
12	48-7/8" (1241)	38-5/8" (965)	37-1/8" (943)	28" (711)
14	53-7/8" (1368)	43-5/8" (1092)	42-1/8" (1070)	33" (838)
16	58-7/8" (1495)	48-5/8" (1219)	47-1/8" (1197)	38" (965)
18	63-7/8" (1622)	53-5/8" (1346)	52-1/8" (1324)	43" (1092)
20	67-7/8" (1724)	57-5/8" (1448)	56-1/8" (1426)	47" (1194)

NOTES:

- All dimensions in Inches (millimeters). All dimensions ±1/4" (6mm). Metric values are soft conversion.
- 2. Right hand unit shown, Left hand unit opposite.
- Standard control enclosure is mounted on unit side opposite cooling coil connections and includes (4) knockouts on (2) sides. Provide sufficient clearance to access electrical controls and comply with applicable codes and ordinances.

Revision Date:11/1/2021 Form: FCS10-KHGH-GRWC0 Replaces: NEW SHEET 1 OF 1